Household Hazardous Waste

- Paint
- Solvents
- Pesticides
- Fluorescent light tubes
 Treated wood
- Propane tanks



Schedule a free drop-off appointment at hhw.org or call (408)299-7300

• Fire extinguishers Medication

- Smoke detectors
- Batteries



For additional information, scan the code or visit cupertino.gov/ environmentalday

2025 Environmental Days

Environmental day is an opportunity for residents to drop-off difficult-to-recycle materials.

2025 Dates

8 am to 12 noon De Anza College Parking Lot A

- January 18
- April 26
- August 23

Acceptable Materials

- Confidential documents for shredding three box limit
 No products containing toxic
- Yard Waste
- Batteries, cell phones, fluorescent bulbs
- Computers, monitors, printers, etc.
- Appliances: washer, dryers, non freon refrigerators, microwaves, toasters. No freon

Unacceptable Materials

- chemicals (paints, pesticides, fertilizers)
- No painted or treated wood
- No mattresses

For more details about hazardous waste

disposal, visit cupertino.gov/hhw

No kitchen appliances that contain

Bulky Item: On-Call Collection

Each household can schedule two pick-up service of the following items at no additional cost:

- Construction and Demolition Debris
- Bulky Goods
- Garbage (normal household debris)
- Yard Waste and Clean Wood Waste

Schedule a pick-up call (408) 725-4020 Monday through Friday, 7:30 a.m. to 4:30 p.m. or email recologysouthbay@recology.com

Weeknight <

Class!

Register for a

ucanr.edu/compost

workshop at

RESTRICTIONS APPLY

For details, visit recology.com/recology-south-bay/cupertino/bulky-items/



Backyard Compost Classes

Residents can attend a free compost workshops taught by UCCE's Composting Program, then request a free bin to get started.

Cupertino Library Classes


- Wednesday, March 19: 6 pm to 8 pm
- **Saturday, June 28:** 10:30 am to 12:30 noon
- Saturday, October 25: 10:30 am to 12:30 noon

*attend any class location countywide



Clear the Confusion: "Compostable" Plastics Go In The Landfill Cart!







If it looks like plastic and has a "compostable" label, please place it in the landfill cart. "Compostable" plastic does not fully break down at our local composting facility. It's ironic - we know! Learn more at cupertino.gov/foodscraps



Important Contacts



Recology South Bay

recology.com/cupertino <u>Customer Service:</u> (408) 725-4020 recologysouthbay@recology.com Education & Outreach: southbaywastezero@recology.com

To pay your residential bill: (408) 418-5288 Open Monday through Friday, 7:30 a.m. to 4:30 p.m.



City of Cupertino

cupertino.gov/nowaste (408) 777-3236 environmental@cupertino.gov

Countywide Recycling Info

recyclestuff.org (800) 533-8414

Household Hazardous Waste

HHW includes paint, cleaners, pesticides, light bulbs, propane, drugs, batteries, etc. hhw.org (408) 299-7300

Home Composting Education Program

Register for a free home composting class at ucanr.edu/compost or call (408) 918-4640

What Goes Where? 🗘

Recycle Cart

Compost Cart

art Landfill Cart

Plastics

- All plastics containers
- Bubble wrap and other clean, dry plastic bags and film plastic (bagged)



- Empty aerosol cans
- Aluminum, steel, and bi-metal cans
- Aluminum foil (no food)
- Glass bottles and jars

Mixed Paper

- Books (paperback and hardcover)
- Cereal and cracker boxes (plastic liners removed)
- Envelopes, junk mail, paper bags
- Shredded paper (in a clear plastic bag, tied closed)

Cardboard

- Flattened cardboard
- Oversized cardboard must be flattened, no larger than 3ft x 3ft, and bundled or neatly stacked next to the recycling cart
- ⊘ No styrofoam™, utensils, straws, or stir sticks

When sorting recyclable materials, there are three simple rules:

EMPTY, CLEAN, and DRY!





Food Scraps

- Fruits and vegetables
- Meat, poultry, and seafood
- Rice, beans, and pasta
- Eggshells
- Dairy products (no liquids)



ard Trimmings

- Branches and brush
- Flowers and floral trimmings
- Grasses and weeds
- Leaves and tree trimmings



Food Soiled Paper Products

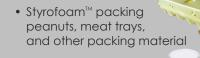
- Paper bags, napkins, towels, cups, and plates
- Coffee filter and paper tea bags
- Uncoated paper take-out
- Paper cartons and containers
- Greasy pizza boxes
- No compostable plastic containers, poison oak, stumps, or bug infested material



Collect your food scraps in newspaper, paper bags, or BPI certified compostable bags.

Chip bags, candy, granola bar wrappers, dirty plastics, and dirty foil

- Cat litter and pet waste
- Diapers and feminine products
- Disposable masks and gloves

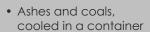


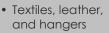
- "Compostable" plastics
- Aseptic containers













 No batteries, chemicals, paints, food waste, or clean recycable materials







It is easy to compost in Cupertino

Step 1: Collect food scraps in the kitchen Include scraps from cooking, plate-scrapings after meals, and moldy food from the fridge.

Step 2: Empty into green compost cart

Request a free pail at cupertino.gov/foodscraps



Cart Set-Out

Place household batteries in clear bags **on top of** the recyclables cart, tape battery ends before bagging.

Sealed used motor oil and cooking oil jugs, sealed used oil filter bag.





Batteries contains toxic metals and can be flammable.

2024-25 Holiday Collection Schedule

	Monday	Tuesday	Wednesday	Thursday	Friday	Saturday
	11/25 Regular Service	11/26 Regular Service	11/27 Regular Service	11/28 No Service Thanksgiving Day Office Closed	11/29 Service for Thursday Customers	11/30 Service for Friday Customers
•	Regular Service	Regular Service	12/25 No Service Christmas Office Closed	12/26 Service for Wednesday Customers	12/27 Service for Thursday Customers	12/28 Service for Friday Customers
-	12/30 Regular Service	12/31 Regular Service	No Service New Years Office Closed	Service for Wednesday Customers	Service for Thursday Customers	1/4 Service for Friday Customers

Holiday Tree Recycling

Before setting your tree on your curb for pickup from December 26 to January 31:

- 1. Remove decorations and tinsel.
- 2. Cut trees to five feet or less.
- 3. Place smaller pieces in the organics cart with the lid closed.
- 4. Place your tree pieces and carts roadside on your collection day and make sure your cart lid is closed.

